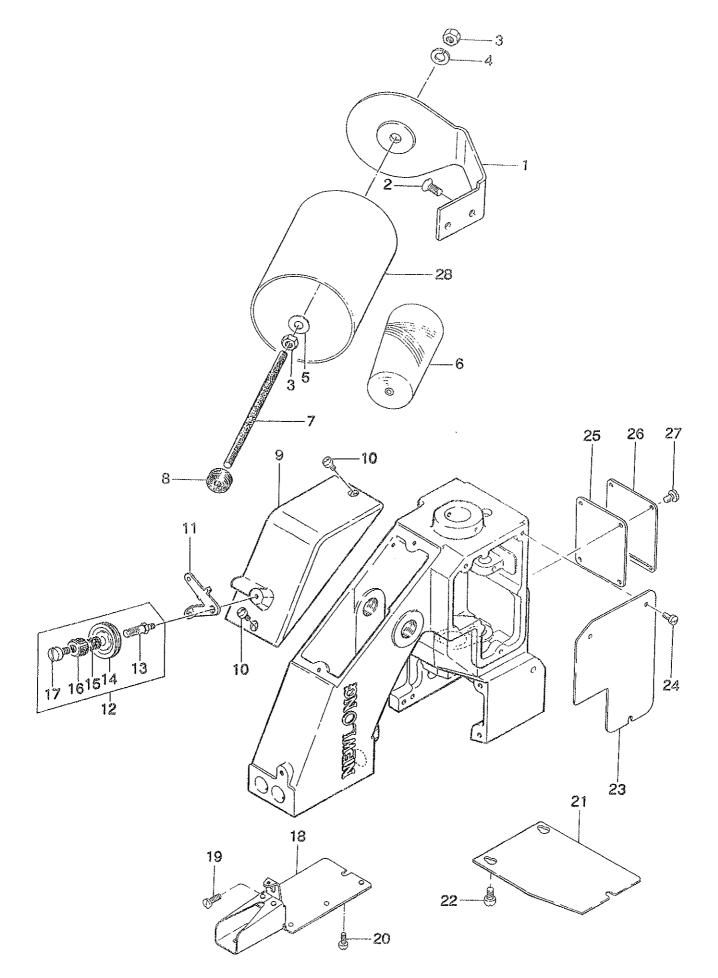
NEWLONG MODEL NP-7A PORTABLE FILLED BAG CLOSING MACHINE (NP-7H) **INSTRUCTION MANUAL/PARTS LIST** Ø Œ **PONO** ーりしづ株式会 NEWLONG MACHINE V

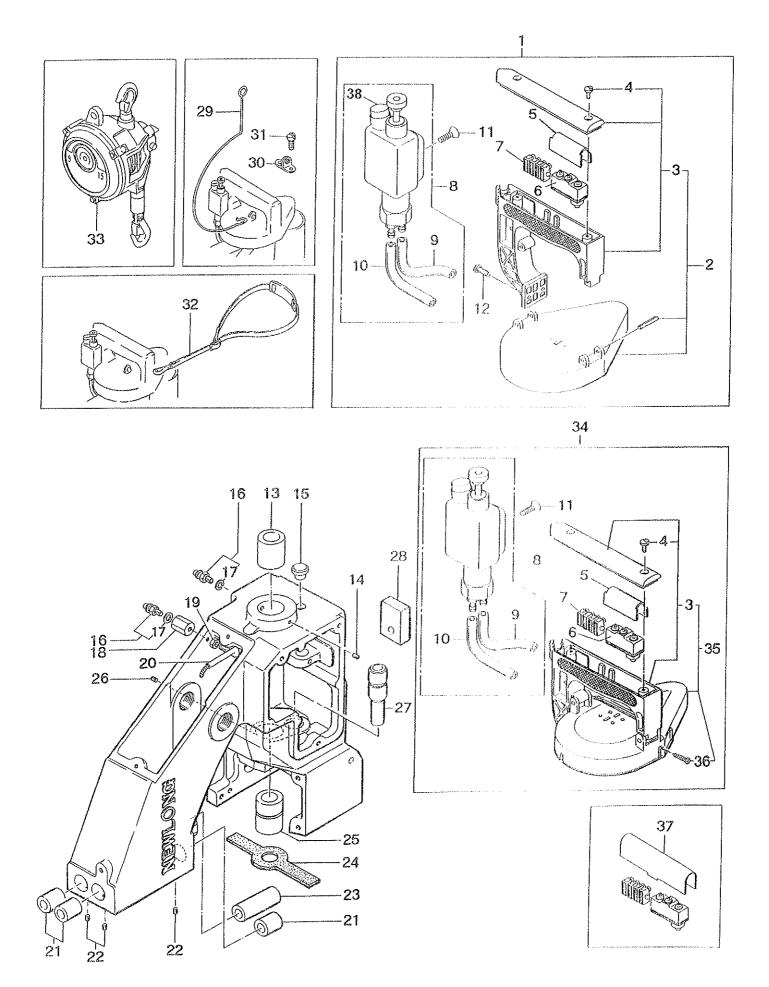
NIA OE



(1) THREAD TENSION AND COVER PARTS

Ref. No.	Part No.	Description	Q'ty	Remarks
	245042	Thread Stand	1	
1		Screw, for 245042	2	
2	15/64\$28028		2	
3	1N6	Nut	1	
4	3W6	Spring Washer	1	
5	2W6	Washer	1	
6	K01001	Thread	1	
7	245052	Thread Cone Clamping Rod		
8	245201	Thread Cone Clamping Nut	1	
9	245014	Top Cover	1	
10	9/64\$40005	Screw, for 245014	2	
11	245551	Thread Eyelet	1	
	245081C	Thread Tension Assembly	1	(13~17)
12		Tension Post	1	
13	245081		2	
14	065261	Tension Disc	1	
15	245101	Tension Spring	1	
16	245092	Tension Nut	1	
17	9/64S40005	Screw, for 245081C	1	
18	245033	Needle Bar Guard		
19	11/64S40005	Screw, for 245033	1	
20	9/64\$40065	Screw, for 245033	2	
21	245222	Looper Cover	1	
	9/64S40065	Screw, for 245222	3	
2.2		Side Plate	1	
23	245022		3	
24	9/64\$40005	Screw, for 245022	1	
25	245481	Gasket	1	
26	245302	Inside Cover	4	
27	9/64S40005	Screw, for 245302		Special Oder
28	245181	Thread Cone Cover	(1)	opeciai Odei
1				
			Ì	
			1	}
				<i>.</i>
			}	
				1
			4	1
				-
			1	1

(2) BUSHING, OILING AND HANDLE PARTS

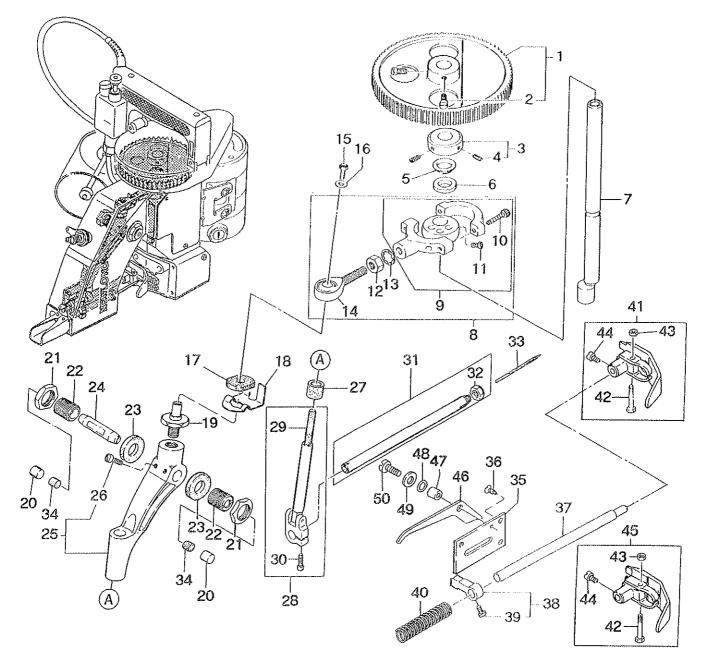


(2) BUSHING, OILING AND HANDLE PARTS

.

Ref. No.	Part No.	Description	Q'ty	Remarks
	04400440	Handle Assembly	1	2,5~11
1	241024AS	Handle Assembly	1	(3,4)
2	241024A	Handle	1	(4)
3	241024	Screw, for 241024A	2	
4	9/64S40011	Micro Switch Cover	1	
5	245132	Micro Switch (Z-15GK655-B)	1	
6	C02001	Micro Switch (X-10GD-B)	1	for DC motor
	C02006	Flexible Terminal Block (ML-SK-1,4P)	1	
7	C05008		1	(9,10)
8	D03003	Oiler	I	
9	8FU2-6×90F	Oil Tube, with oil felt	1	
10	8FU2-6×60F	Oil Tube, with oil felt	1	
11	6\$5×15	Screw, for D03003	2	
12	15/64S28021	Screw, for 241024A	1	
13	241122	Main Shaft Bushing, rear	1	
14	9/64\$40502	Screw, for 241122	1	
15	065401	Rubber Bushing	2	(17)
16	D07021	Joint (BN-5-6)	2	
17	E03014	Washer	1	
18	245471	Joint		
19	1N4	Nut		
20	245461	Oil Pipe		
21	242212	Bushing for Presser Bar & Needle Bar, upper	3	
22	9/64\$40504	Screw, for 242212	3	
23	242222	Presser Bar Bushing, lower		
24	245541	Oil Felt	1	
25 25	241111	Main Shaft Bushing, lower		
25 26	9/64\$40502	Screw, for 241111	1	
	243021	Looper Rocker Shaft Bushing	1	
27	245162	Oil Felt	1	
28		Hanger	(1)	Special Order
29	245271	Hook	(1)	
30	241151		(2)	
31	1/8540006	Screw, for 241151 Shoulder Beit	(1)	
32	245171		(1)	
33	MW-6.5	Spring Balancer Handle Assembly (Safety type with pulley cover)	(1)	5~11,35
34	241024BS	Handle Assembly (Safety type with pulley cover)	(1)	(3,4,36)
35	241024B		(1)	
36	9S2.6×10	Screw, for 241024B	(1)	for Canada
37	245133	Micro Switch Cover	(1)	
38	255351	Rubber Bushing		
l				

(3) NEEDLE BAR, PRESSER BAR AND DRIVING PARTS



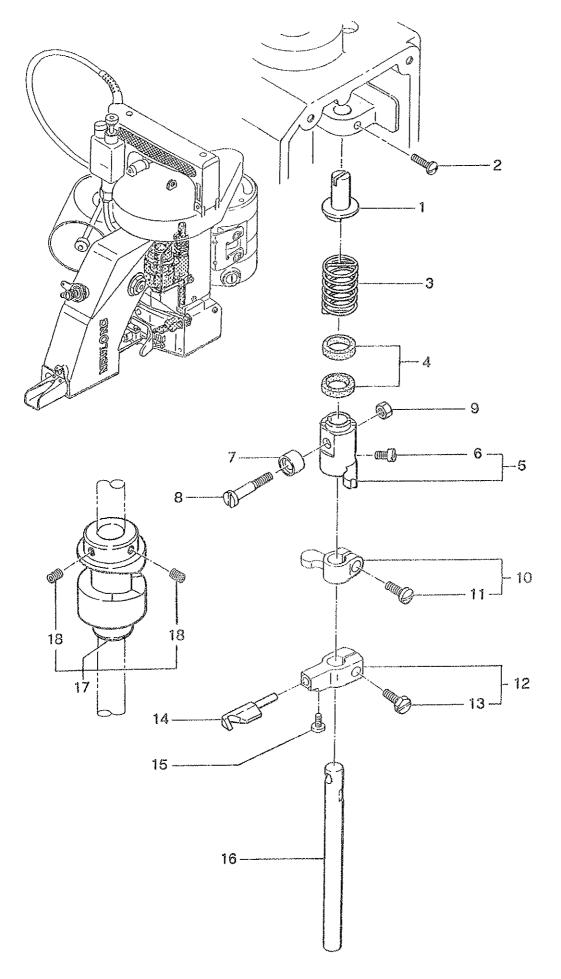
(for Net Bag)

Ĩ

Ref. No.	Part No.	Description	Q'ty	Remarks
1	241092	Synchro Pulley	1	(2)
2	3/16S28001	Screw, for 241092	2	
3	241131	Retaining Collar	1	(4)
4	11/64S40502	Screw, for 241131	2	177
5	241161	Spacer	1	
6	205131	Oil Felt	1	
7	241102	Main Shaft	1	
8	242011A	Connecting Rod Assembly	4	(9~14)
9	242011	Connecting Rod Sub-Assembly	1	(10,11)
10	4B5×15	Screw, for connecting rod cap	2	(10,11)
11	11/64S40001	Screw, for eccentric cam	2	
12	1N8	Nut, for 242011A		
			-	

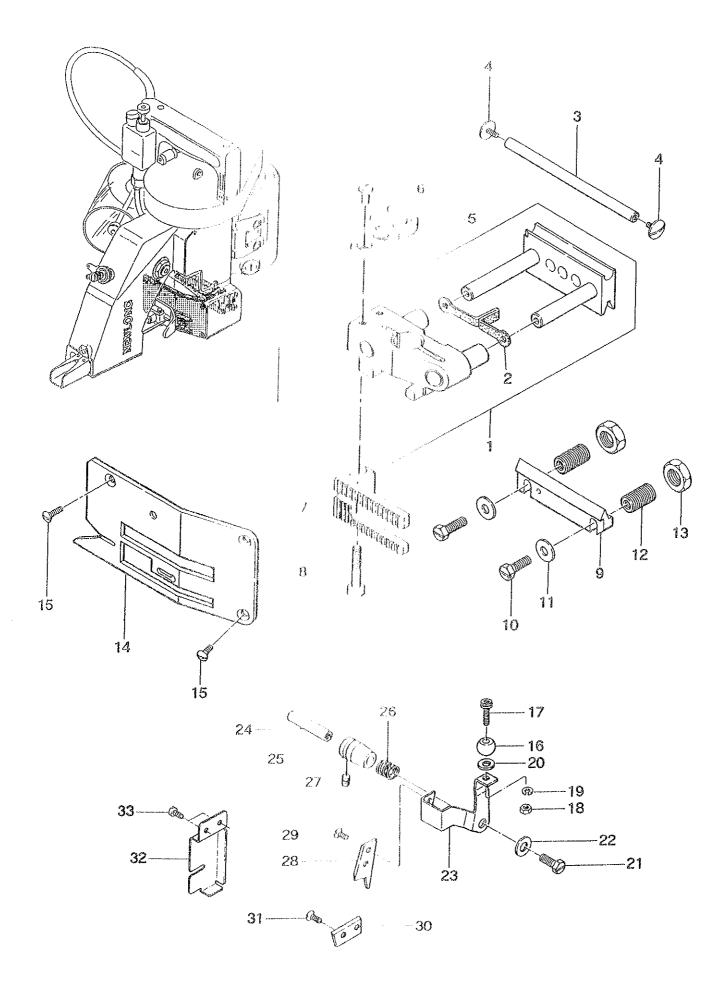
(3) NEEDLE BAR, PRESSER BAR AND DRIVING PARTS

Ref. No.	Part No.	Description	Q'ty	Remarks
13	5W8	Washer, for 242011A	1	
14	6A04001	Rod End (POS-8)	1	
15	11/64S40084	Screw, for 242031	1	
16	11/64W15103	Washer, for 242031	1	
17	245211	Oil Felt	1	
	242041	Spring	1	
18		Rod End Stud	1	
19	242031		2	
20	245491	Cap	2	
21	5/8N18101	Nut, for 242081	2	
22	242081	Adjusting Stud	2	
23	245231	Oil Felt	1	
24	242071	Needle Bar Lever Stud	1	(00)
25	242051A	Needle Bar Lever Assembly	1	(26)
26	11/64S40004	Screw, for 242051A	2	
27	245371	Oil Felt	l	
28	242101A	Needle Bar Connection Assembly	1	(29,30)
29	205171	Oil Felt	1	
30	11/64S40003	Screw, for 242101A	1	
		Needle Bar with Nut	1	(32)
31	242121A		1	
32	242131	Needle Clamp Nut	1	
33	B01002	Needle(DN×1 #25)		
34	065561	Oil Felt	2	
35	242172	Presser Foot Lifter Base	1	
36	11/64S40002	Screw, for 242172	3	
37	242201	Presser Bar	1	
38	242181	Presser Bar Connection	1	(39)
39	11/64S40003	Screw, for 242181	1	
1	242191	Presser Spring	1	
40		Presser Foot Assembly	1	(42~44)
41	242231A		1	(
42	9/64\$40055	Screw	1	
43		Nut	ł	
44		Screw, for 242231A, 242233A	1	(10 - 11)
45		Presser Foot Assembly (for Net Bag)	(1)	(42~44)
46	242161	Presser Foot Lifter	(1)	Special Orde
47	242271	Collar	(1)	- For Presser
48	31LP6	"O" Ring	(1)	— Bar Lifter
49		Washer	(1)	
50		Screw, for 242161	(1)	
50	(1)0101000			



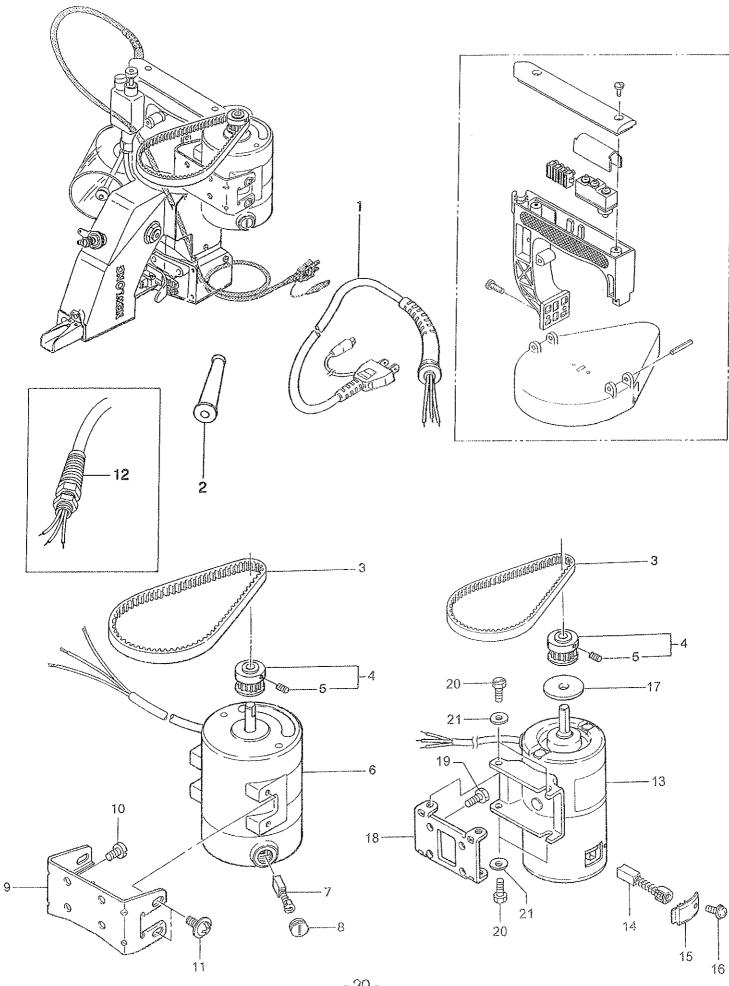
(4) LOOPER DRIVING PARTS

Ref. No.	Part No.	Description	Q'ty	Remarks
i	243121	Spring Supporter	1	
2	1/64\$40003	Screw, for 243121	1	
3	243131	Spring	1	
4	205131	Oil Felt	2	
5	243071	Looper Rocker Shaft Arm (A)	1	(6)
6	11/64S40002		1	
7	243041	Roller	1	
8	243061	Roller Stud Screw	1	
9	11/64N40201	Nut, for 243061	1	
	243081	Looper Rocker Shaft Arm (B)	1	(11)
10			1	
11	11/64\$40009	Screw, for 243081	1	(13)
12	243092	Looper Rocker		
13	11/64S40089	Screw, for 243092		
14	243102	Looper	1	
15	9/64S40001	Screw, for 243102	1	
16	243032	Looper Rocker Shaft	1	
17	243012	Looper Drive Cam	1	(18)
18	15/64S28524		2	



(5) FEED DRIVING AND THREAD CUTTER PARTS

Ref. No.	Part No.	Description	Q'ty	Remarks
Ref. No. 1 2 3 4 5 6 7 8 9 10 11 12 13 14 15 16 17 18 19 20 21 22 23	Part No. 244011A 245391 244102 9/64S40011 246011 3/16S32031 244111 3/16S32034 244081 3/16S32025 11/64W15103 244091 3/8N24201 244122 9/64S40043 246081 4B3×12 1N3 3W3 1W3 11/64S40049 11/64S40049 11/64W15103 246021	Feed Dog Carrier Block Assembly Oil Felt Slide Block Guide Stud Screw, for 244102 Knife Bracket Extension Screw, for 246011 Feed Dog Screw, for 244011 Slide Block Adjusting Lock Bolt, for 244091 Washer, for 244091 Stud Slide Block Adjusting Support Lock Nut, for 244091 Throat Plate Screw, for 244122 Ball Bolt, for 246081(M3×0.5×12 ℓ) Nut, for 246081(M3×0.5) Spring Lock Washer(M3) Washer, for 246021 Washer, for 246021 Knife Bracket	Q'ty 1 1 2 1 2 1 1 2 2 2 2 2 1 3 1 1 1 1 1 1 1 1 2 2 2 2 2 1 3 1 1 1 2 2 2 2 2 1 1 1 1 2 2 2 2 2 1 1 1 1 1 2 1 1 1 2 1 1 1 2 1 1 1 2 1 1 1 2 2 2 2 2 2 1 1 1 1 1 1 1 1 1 1 2 2 2 2 2 1 1 1 1 1 1 1 1 1 1 1 1 1	Remarks (2)
			1 1 1 1 2 1 2 1	Special Order
33	1/8S40006	Screw, for 245561	2	



(5) MUTUH PARTS (For Lotally Enclosed Type Motor)

Ref. No. Part No.	Description	Q'ty	Remarks
1 $C04001$ $C04003$ $C04004$ $C04005$ $C04009$ 2211151 33F01001 44241083 5511/64\$40504 66C01035 C01036 C01037 C01032 C01033 C01034 77C08008 8 88C07004 9 241075 109241075 101015/64\$28004 11 13\$5 × 10 12 C06004 C01029 C0103014C08004 C08005 15 C07003 16 4\$3 × 6-W 17 C07005 18 241073 19 15/64\$28004 20 2111/64\$\$40091 21	Cabtyer Cord, with Plug(Standard Type) Cabtyer Cord, with Plug(American Type) Cabtyer Cord, with Plug(Girnish Type) Cabtyer Cord, with Plug(French Type) Cabtyer Cord, with Plug(French Type) Cabtyer Cord, with Plug(Australian Type) Cabtyer Cord, with Plug(for DC Motor) Rubber Bushing (for C04003-C04007) Timing Belt Motor Pulley Screw, for 241083 Universal Motor(220V) NSM-2 Universal Motor(230V - 240V) NSM-1 Universal Motor(210V - 120V) NSM-3 motor(DC.12V) Air power Carbon Brush, for AC Motor Cap Motor Base Serew, for 241075 Screw, for 241075 Screw, for Motor Cable Clamp (SKIN TOP BS-9) Universal Motor(210V-90W) Universal Motor(110V-90W) Carbon Brush, for AC Motor Cap Screw Rubber Ring Motor Base B Screw, for 241073 Screw, for 241073 Screw, for Motor	$ \begin{array}{c} 1\\ 1\\ 1\\ 1\\ 1\\ 1\\ 1\\ 1\\ 1\\ 1\\ 1\\ 1\\ 1\\ $	(5) (7,8) (7,8) (7,8) Special Order " for Canada